Collaborative supply chain

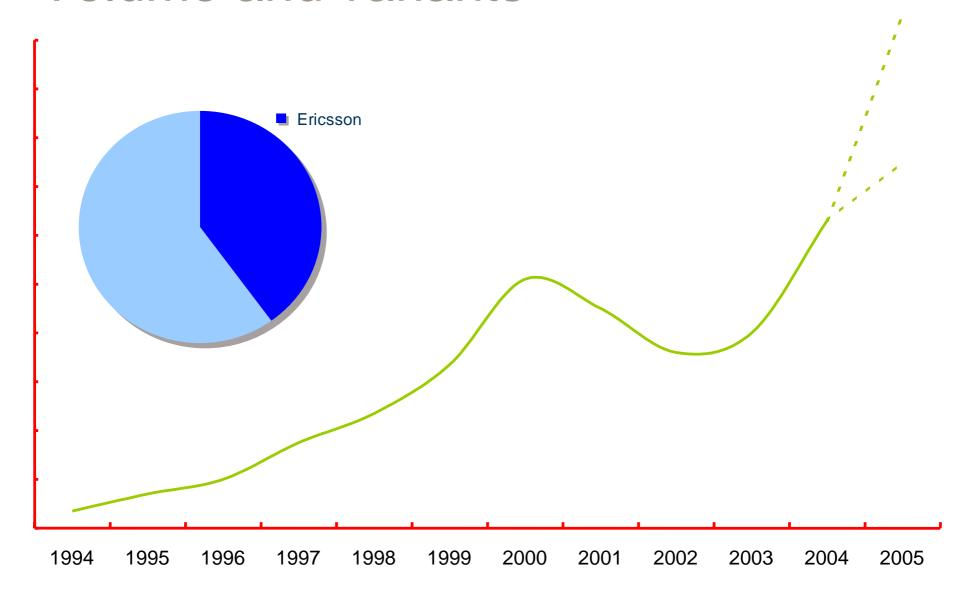
- ... from traditional plan break down to network planning....
 - Ericsson & MINI-LINK
 - Step 1, VMI
 - Step 2, Dimensioning
 - Next step,
 The Virtual Layer

Lasse Pettersson
Transmission and Transport Networks
Ericsson AB
Supply Unit Borås



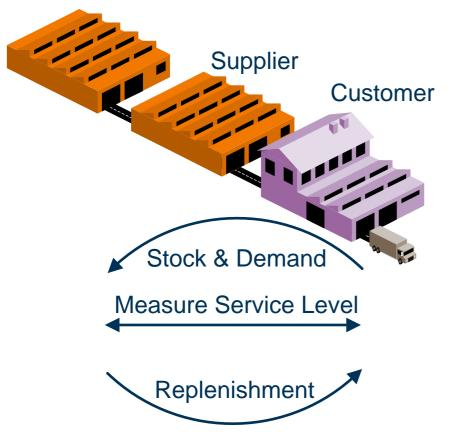
ERICSSON **#**

Volume and variants



ERICSSON 🗲

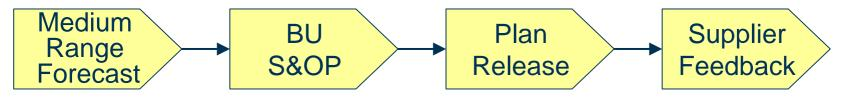
Step 1, VMI and Collaboration



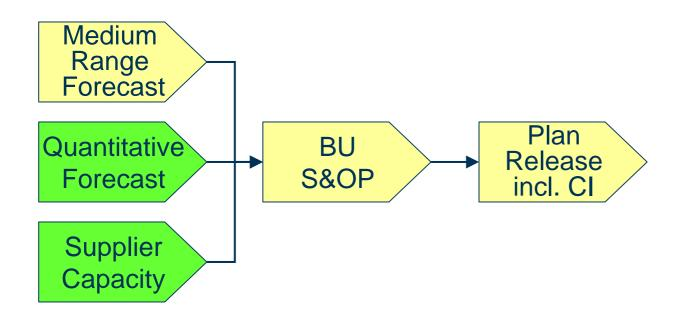
- Insight in future demands and buffer levels
 - Capacity planning
 - Leveling in production
 - Reduce Bullwhip effect
- Possibility to integrate and automate
- Build on to own supplier and gain more advantages

Step 2, Dimensioning

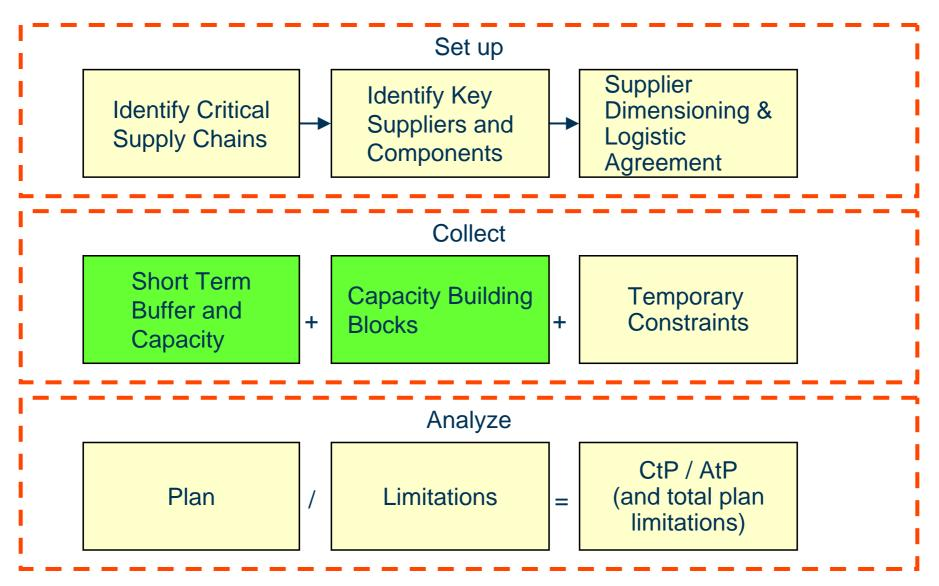
Old process



New process

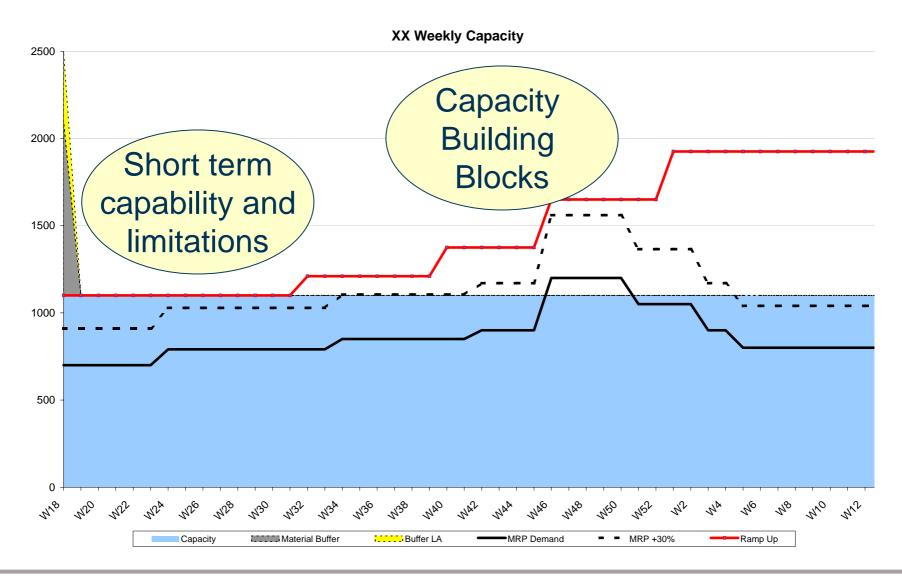


Step 2, Dimensioning Building blocks

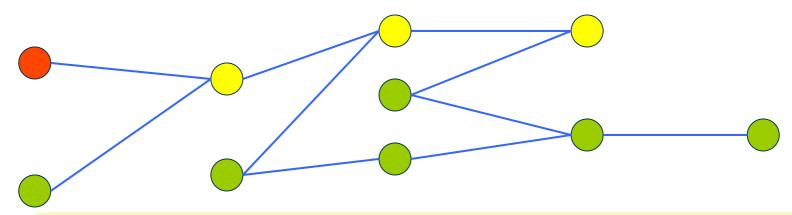


2005-11-10

Step 2, Dimensioning Building blocks



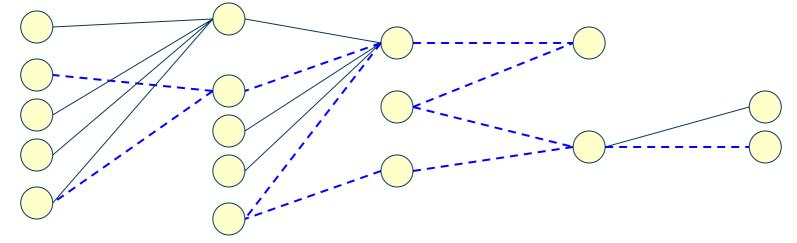
Step 3, Virtual Network Planning



Supply Chain Planning Tool, Virtual layer, central break down

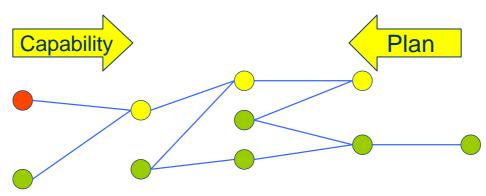
3rd Tier 2nd Tier 1st Tier CDC MU

Traditional sequential break down



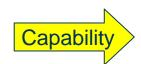
ERICSSON #

Step 3, Virtual Network Planning



- The critical supply chain set ut
 - Build the Bill of Critical Capacities and components
- The critical supply chain plan visibility
 - Give on line gross plan and order visibility
 - Adjust for major known events (i.e. summer vacation)
- The critical supply chain capability monitoring
 - Buffer levels
 - Flexibility
 - Capacity and capacity building blocks (incl. Lead time)
- The critical supply chain Analyze
 - Status
 - What if scenarios









ERICSSON S TAKING YOU FORWARD