

Supply Performance Follow Up

Guy Wulgaert Manager Supply Chain



SPFU - Background

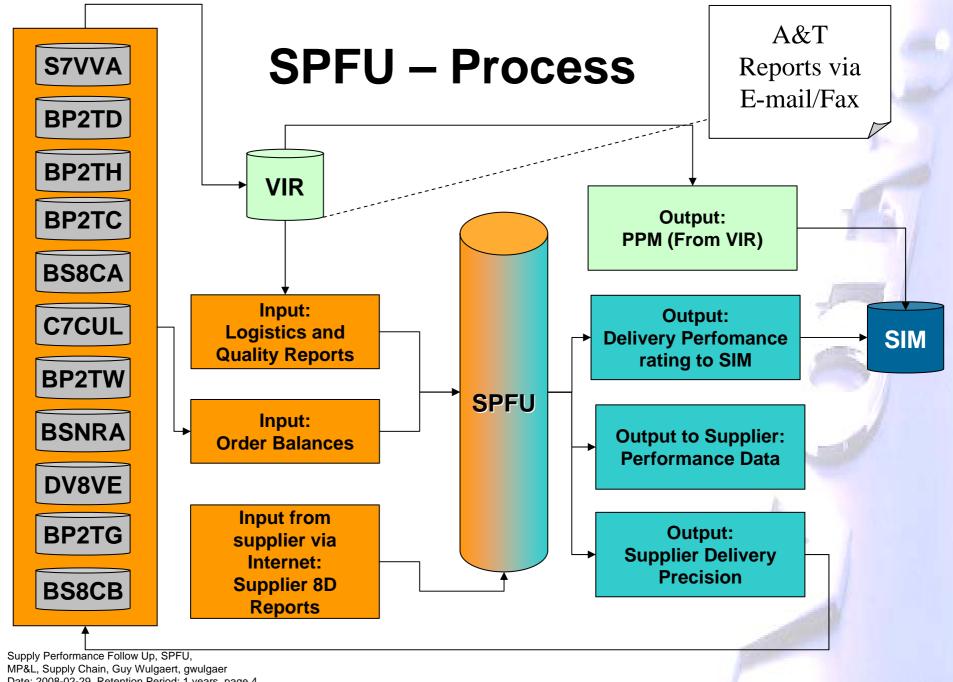
- ➤ Control and improve the total supply chain.
- >Avoid recurrence.
- The same tool reachable for both VCC and suppliers
- ➤ To Support Sales to reach the goal of 2004 and onwards.
- ➤ Be able to deliver all our vehicles to end customer on time.
- > Reach our total goal of delivery precision.
- ➤ Web based Application
- ➤ All deviation to be reported by using 8D in SPFU.
 - ➤ Delivery Precision
 - ➤ Administrative Errors
 - ➤ Technical rejection



SPFU – Plants Involved

- ➤ BP2TH Assembly Plant, Torslanda
- ➤ BP2TD Body Plant, Torslanda
- ➤ BP2TG Engine Chassis Centre, Torslanda
- ➤ BP2TW Customer Service, Torslanda
- ➤S7VVA Pininfarina AB Assembly Plant, Uddevalla
- ➤ C7CUL Engine Plant, Skövde
- ➤ BSNRA Body Components, Olofström
- ➤BS8CA Assembly Plant, Gent
- ➤ BS8CB Engine Centre, Gent
- ➤ BP2TC Overseas Manufacturing, Maastricht
- ➤ DV8VE Engine Chassis Centre, Uddevalla





Date: 2008-02-29, Retention Period: 1 years, page 4

- Delivery Precision
- > A Reports
- > T reports
- Sim Logistics

➤ 8D has to be created if the delivery deviates from exact quantity and/or time of the deliveries from the supplier

- > Delivery Precision
- > A Reports
- > T reports
- Sim Logistics

- > 8D to be created for all Administrative failures
- > E.g.
 - Number of Missing Parts causing Number of Line Stop Minutes
 - Number of Missing Parts causing Number of Affected Units in Post Line Assembly
 - Number of pre-adviced missing parts causing Number of Postponed Units
 - Number of Parts delivered with wrong or no part number on the label
 - Number of Parts delivered with wrong or no quantity on the label.
 - Number of Parts delivered with wrong or no information in the delivery note.

- > Delivery Precision
- > A Reports
- T reports
- Sim Logistics

- A report with quantity and the art of the flaw is created, when a defect in material is discovered.
- > 8D to be created for all quality rejections

- ➤ Delivery Precision
- > A Reports
- > T reports
- Sim Logistics

Provides detailed information about rating presented in SIM.

SPFU – The application

➤ Each Supplier (XXXXX) must be registrated and must work with SPFU.

Metric: Delivery Precision Supplier: xxxx Unit: All Home 8D Reports Help Log out

Delivery Precision Home

VC Resp: All VCC Resps - Supplier: Testsupplier

8 lines Plant: All			~	Part: All	Date: Last 2 weeks 💌	Click	Click to link the selected deviations t				
Supplier	Unit	Plant	Date ordered	Partnumber	Ordered	Delivered	Balance	Link			
XXXX	0	BS8CA	25/01/2005	8693762	270	270	-30				
XXXX	0	BS8CA	24/01/2005	8693762	180	180	-30				
XXXX	0	BS8CA	24/01/2005	30698534	150	150	30				
XXXX	0	BS8CA	21/01/2005	30723929	196	0	-196				
XXXX	2	BS8CA	27/01/2005	8699283	230	230	92				
XXXXX	0	BS8CA	25/01/2005	30698534	90	90	30				
XXXX	2	BS8CA	26/01/2005	8699283	138	230	92				
XXXX	0	BS8CA	26/01/2005	30698534	120	120	30				

Metric: Delivery Precision V Supplier: xxxx Unit: All V Home 8D Reports Help Log out

Delivery Precision Home

VC Resp: All VCC Resps - Supplier: Testsupplier

8 lines Plant: All			~	Part: All	Date: Last 2 weeks 💌	Click	Click to link the selected deviations to an 8D					
Supplier	Unit	Plant	Date ordered	Partnumber	Ordered	Delivered	Balance	Link				
XXXXX	0	BS8CA	25/01/2005	8693762	270	270	-30					
XXXXX	0	BS8CA	24/01/2005	8693762	180	180	-30					
XXXXX	0	BS8CA	24/01/2005	30698534	150	150	30					
XXXXX	0	BS8CA	21/01/2005	30723929	196	0	-196					
XXXXX	2	BS8CA	27/01/2005	8699283	230	230	92					
XXXXX	0	BS8CA	25/01/2005	30698534	90	90	30					
XXXXX	2	BS8CA	26/01/2005	8699283	138	230	92					
XXXXX	0	BS8CA	26/01/2005	30698534	120	120	30					

Metric: Delivery Precision V Supplier: xxxx Unit: All V Home 8D Reports Help Log out

Delivery Precision Home

VC Resp: All VCC Resps - Supplier: Testsupplier

8 lines			~	Part: All	Date: Last 2 weeks 💌	Click	Click to link the selected deviations t		
Sup	oplier Un	it Plant	Date ordered	Partnumber	Ordered	Delivered	Balance	Link	<u> </u>
XXXXX	0	BS8CA	25/01/2005	8693762	270	270	-30		
XXXXX	0	BS8CA	24/01/2005	8693762	180	180	-30		
XXXXX	0	BS8CA	24/01/2005	30698534	150	150	30		
XXXXX	0	BS8CA	21/01/2005	30723929	196	0	-196		
XXXXX	2	BS8CA	27/01/2005	8699283	230	230	92		
XXXXX	0	BS8CA	25/01/2005	30698534	90	90	30		
XXXXX	2	BS8CA	26/01/2005	8699283	138	230	92		
XXXXX	0	BS8CA	26/01/2005	30698534	120	120	30		

Metric: Delivery Precision V Supplier: xxxx Unit: All V Home 8D Reports Help Log out

Delivery Precision Home

VC Resp: All VCC Resps - Supplier: Testsupplier

8 lines Plant: All			•	Part: All	Date: Last 2 weeks	Cilek	to link the selected	deviations to a	an 8D
Supplier	Unit	Plant	Date ordered	Partnumber	Ordered	Delivered	Balance	Link	
XXXX	0	BS8CA	25/01/2005	8693762	270	270	-30		
XXXXX	0	BS8CA	24/01/2005	8693762	180	180	-30		
XXXXX	0	BS8CA	24/01/2005	30698534	150	150	30		
XXXXX	0	BS8CA	21/01/2005	30723929	196	0	-196		
XXXXX	2	BS8CA	27/01/2005	8699283	230	230	92		
XXXXX	0	BS8CA	25/01/2005	30698534	90	90	30		
XXXXX	2	BS8CA	26/01/2005	8699283	138	230	92		
XXXX	0	BS8CA	26/01/2005	30698534	120	120	30		

Create and work with an 8D

- The method and format for 8D is the same for:
 - ➤ Logistic delivery deviations
 - ➤ A-Reports
 - >T-Reports
- ➤ In this example a logistic delivery deviation is shown



Metric: Delivery Precision 💌 Supplier: xxxx Unit: All 💌 Home 8D Reports Help Logout

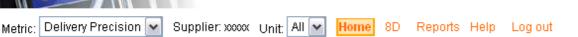
Delivery Precision Home

VC Resp: All VCC Resps - Supplier: Testsupplier

Deviations | Alerts | In progress 8D | Approved 8D (past 2 weeks) | Disapproved 8D | 8D waiting for approval

29 lines Plant: A			~	Part: All	All 🕶	Click to lii	nk the selected deviat	ions to ar	1 8D
Supplier	Unit	Plant	Date ordered	Partnumber	Ordered	Delivered	Balance	Link	
XXXXX	0	BS8CA	17/01/2005	8693762	240	210	-30		^
XXXXX	0	BS8CA	12/01/2005	30698535	48	48	48		
XXXXX	0	BS8CA	11/01/2005	8693762	120	0	60		
XXXXX	0	BS8CA	11/01/2005	30655660	96	96	-48		
XXXXX	0	BS8CA	11/01/2005	30698535	48	48	48		
XXXXX	0	BS8CA	10/01/2005	30655660	144	144	-48		
XXXXX	0	BS8CA	10/01/2005	8693762	150	150	180		
XXXXX	0	BS8CA	10/01/2005	30698535	96	192	48		
XXXXX	0	BS8CA	07/01/2005	8693762	30	30	180		
XXXXX	0	BS8CA	05/01/2005	30655660	528	528	-48		
xxxxx	0	BS8CA	05/01/2005	8693762	480	660	180		
1			_		·				-

First Screen



Delivery Precision Home

VC Resp: All VCC Resps - Supplier: Testsupplier

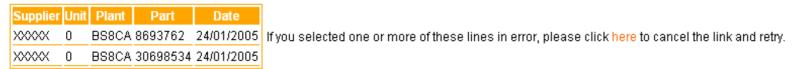
Deviations | Alerts | In progress 8D | Approved 8D (past 2 weeks) | Disapproved 8D | 8D waiting for approval

8 lines Plant:	All		~	Part: All	Date: Last 2 weeks 💌	Click	to link the selected de	viations to an 8
Supplier	Unit	Plant	Date ordered	Partnumber	Ordered	Delivered	Balance L	ink
XXXXX	0	BS8CA	25/01/2005	8693762	270	270	-30	
XXXXX	0	BS8CA	24/01/2005	8693762	180	180	-30	✓
XXXXX	0	BS8CA	24/01/2005	30698534	150	150	30	left
XXXXX	0	BS8CA	21/01/2005	30723929	196	0	-196	
xxxxx	2	BS8CA	27/01/2005	8699283	230	230	92	
XXXXX	0	BS8CA	25/01/2005	30698534	90	90	30	
XXXXX	2	BS8CA	26/01/2005	8699283	138	230	92	
XXXX	0	BS8CA	26/01/2005	30698534	120	120	30	

Starting up an 8D

Link 8D Deviations

Selected Lines



8D

To link the deviations above to a **new** 8D, please fill in a problem description and click the Save button.

Number LP-xxxx/00-001

Problem Picking list created too early

Save

You can also link the deviations to an existing 8D

Link	8D	Problem
link	LP-xxxxx/00-002	test holehn sdifdsfsjl
link	QP-xxxxx/00-001	Engine missing

Link 8D Deviations – Insert name or link to previous

Link 8D Deviations

Selected Lines

Supplier	Unit	Plant	Part	Date
XXXXX	0	BS8CA	8693762	24/01/2005
XXXXX	0	BS8CA	30698534	24/01/2005

8D

Status: The 8D with ID LP-xxxx/00-001 has been created with 2 deviation(s) linked.

Please click here to close this window.



Metric: Delivery Precision ✓ Supplier: xxxx Unit: All ✓ Home 8D Reports Help Log out

Delivery Precision 8D

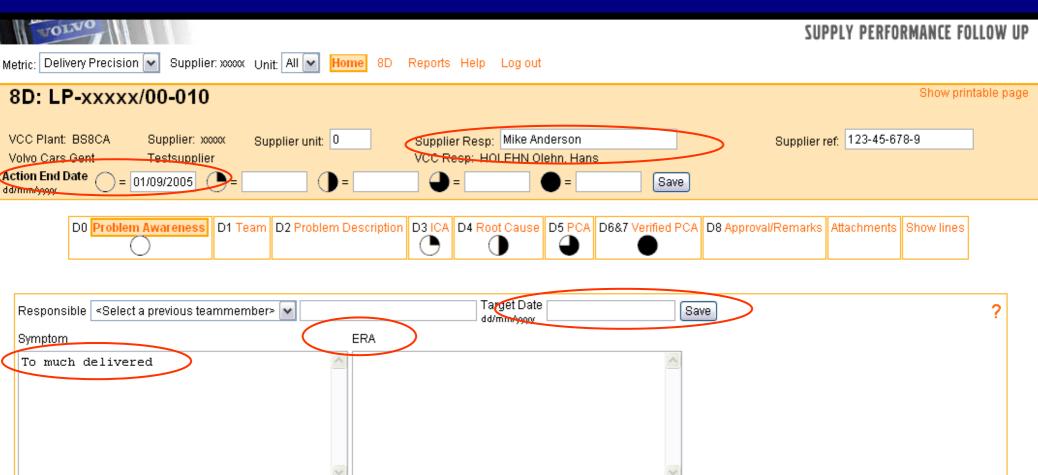
VC Resp: All VCC Resps - Supplier: Testsupplier



9 8D's displayed

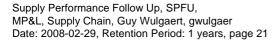
8D's without linked deviations can be deleted. Click here to delete the selected 8D's

8D	8D Description	8D Creation date	Supplier ref. nbr.	Root cause	8D Status	Action
LP-xxxxx/00-001	Picking list created too early	03/02/2005		System	Closed	(2)
LP-xxxx/00-002	test holehn sdifdsfsjl	07/02/2005	xixixix		Disapproved	
LP-xxxxx/00-003	backlogg parts	15/02/2005		Flexibility	In Progress	(1)
LP-xxxxx/00-004	Backlog.	16/02/2005	123edc		In Progress	(1)
LP-)00000/000-005	unbalance due to previous exceed deliveries	12/04/2005			In Progress	
LP-xxxxx/00-006	Excess Delivery	11/05/2005			Waiting	(6)
LP-xxxx/00-007	Back order quantity not discovered in plan	11/05/2005			In Progress	(10)
LP-XXXXV00-008	Stock deviation of nn parts.	30/06/2005	5478242972fskdjfs	Transport&packaging (supplier)	Closed	(5)
LP-XXXXV00-009	test at Ford	13/07/2005		System	In Progress	(1)



D0 – Problem Awaraness in SPFU

SIM Logistics – Rating Display







Metric: SIM Logistics

Responsible: All

.II ►

Supplier:



Sim

Admin F

VC Resp: All VCC Resps - Supplier:

Help Log out

SIM Logistics Home



Sim Rating Display - Production

Figures sent to SIM are based on Shipping performance and Communication Points.

To see more detailed information, choose Communication points or Shipping performance.

							Jun 2004						
Shipping performance	>69	73.5	73.5	73.5	69	67.5	69.75	61.5	72	65.25	68.25	72	73.5
Communication points	25	25	25	25	20	20	25	25	20	20	20	25	20
Rounding	0	-0.5	-0.5	-0.5	0	0.5	0.25	-0.5	0	-0.25	-0.25	0	0.5
SIM Rating	94	98	98	98	89	88	95	86	92	85	88	97	94





Metric: SIM Logistics Responsible: All Supplier:

Admin Help Log out

SIM Logistics Home

VC Resp: All VCC Resps - Supplier:

Rating Prod | Rating Service | Details |

Sim details shipping performance - Production

					Apr 2004								
Delivery Precision (DP in %) for BP2TC	83	100	84	93	90	70	38	0	70	92	100	69	100
Delivery Precision (DP in %) for BP2TH	92	99	99	97	89	89	92	93	97	89	93	94	98
Delivery Precision (DP in %) for BS8CA	91	100	99	99	97	91	93	81	97	81	86	100	98
Delivery Precision (DP in %) for BS8CA (unit:1)	100	-	100	63	83	100	46	100	0	100	39	-	100
Delivery Precision (DP in %) for BS8CA (unit:2)	99	100	97	97	87	100	96	100	98	89	95	100	100
Overall Delivery Precision (DP in %)	92	98	98	98	92	90	93	82	96	87	91	96	98
Shipping performance Points (DP*0,75)	69	74	74	74	69	68	70	62	72	65	68	72	74

Overall Delivery Precision is based on "(total number of parts ordered) - (total failure points) / (total numbers of parts ordered)"





Metric: SIM Logistics

Responsible: All

All 🕒

Supplier:



Sim

Admin

VC Resp: All VCC Resps - Supplier:

Help Log out

SIM Logistics Home

Rating Prod | Rating Service | Details |

Sim Rating Display - Production

Figures sent to SIM are based on Shipping performance and Communication Points.

To see more detailed information, choose Communication points or Shipping performance.

							Jun 2004						
Shipping performance	69	73.5	73.5	73.5	69	67.5	69.75	61.5	72	65.25	68.25	72	73.5
Communication points	25	25	25	25	20	20	25	25	20	20	20	25	20
Rounding	0	-0.5	-0.5	-0.5	0	0.5	0.25	-0.5	0	-0.25	-0.25	0	0.5
SIM Rating	94	98	98	98	89	88	95	86	92	85	88	97	94





Metric: SIM Logistics 💌 Responsible: All 💌 Supplier: 💌 🚾 🕒

SIM Logistics Home

VC Resp: All VCC Resps - Supplier:

Admin Help Log out

Rating Prod | Rating Service | Details |

Sim details communication points - Production

	Max	Dec 2003	Jan 2004	Feb 2004	Mar 2004	Apr 2004	May 2004	Jun 2004	Jul 2004	Aug 2004	Sep 2004	Oct 2004	Nov 2004	Dec 2004
A-Reports	-5p	0	0	0	0	-5	-5	0	0	-5	-5	-5	0	-5
Call-off, DELINS and/or DELFOR	-10p	0	0	0	0	0	0	0	-	0	0	0	0	0
AVIEXP/DESADV	-10p	0	0	0	0	0	0	0	-	0	0	0	0	0
LABEL	-5p	0	0	0	0	0	0	0	-	0	0	0	0	0
Logistics Evaluation	-5p	-	-	0	-	-	-	-	-	-	-	-	-	
Total points	-35p	0	0	0	0	-5	-5	0	0	-5	-5	-5	0	-5
Communication points	0p	25	25	25	25	20	20	25	25	20	20	20	25	20





Metric: SIM Logistics

Responsible: All

Supplier:



Admin

VC Resp: All VCC Resps - Supplier:

Help Logiout

SIM Logistics Home

Rating Prod | Rating Service | Details |

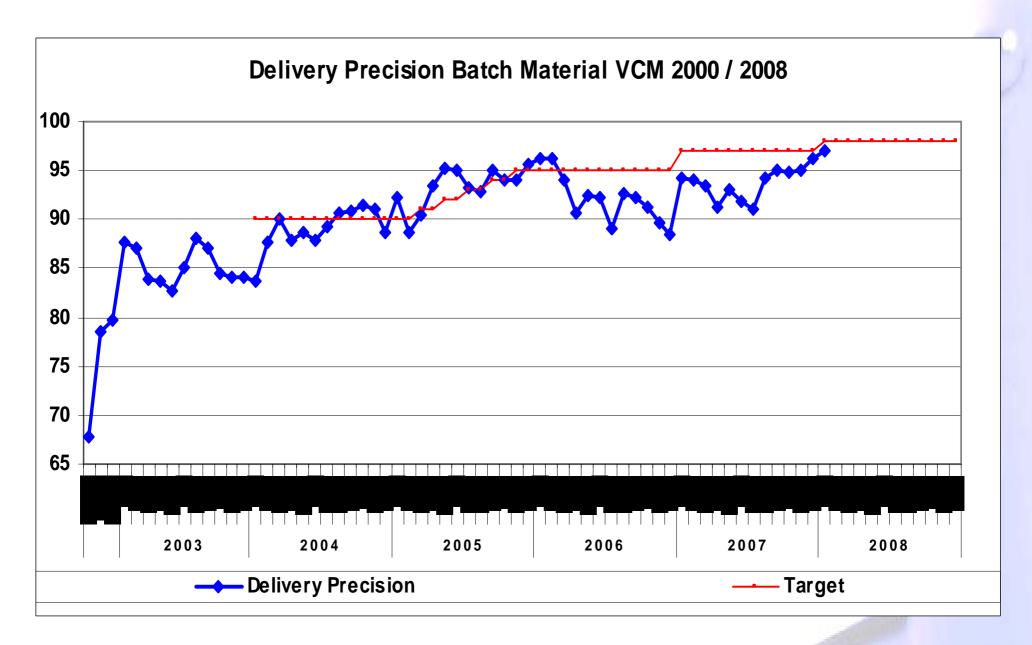
Sim Rating Display - Production

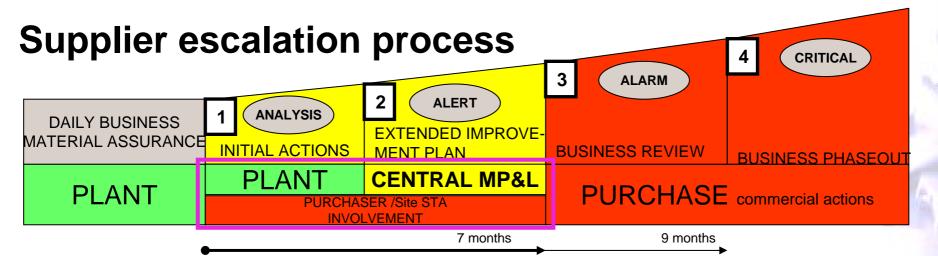
Figures sent to SIM are based on Shipping performance and Communication Points.

To see more detailed information, choose Communication points or Shipping performance.

							Jun 2004						
Shipping performance	69	73.5	73.5	73.5	69	67.5	69.75	61.5	72	65.25	68.25	72	73.5
Communication points	25	25	25	25	20	20	25	25	20	20	20	25	20
Rounding	0	-0.5	-0.5	-0.5	0	0.5	0.25	-0.5	0	-0.25	-0.25	0	0.5
SIM Rating	94	98	98	98	89	88	95	86	92	85	88	97	94







Driver	PLANT SCC	CENTRAL MP&L	Commodity buyer	Commodity buyer
Mgmt level	Group mgr SCC (report to: mngr PLANT Supply Chain)	Sect mngr Supply Chain (report to: Central MP&L mngr)	Section mgr (report to:)	Purch director (report to Purch Mgmt)
Internal action	Analyse data, organise rushtrpts, telephoneconf with supplier, invites supplier in plant	High level Log meeting. Be at supplier till problem solved. Initiate SRM	Appoint champion Validate new business on hold	Validate phase-out Re-sourcing
Supplier action	Set up and agree probl action plan	CEO confirmation Extended improvem plan	Supplier Parent action Top mgmt involved	
Revert criteria	Action plan OK Stable solution	Action plan OK Stable solution	To be stipulated by management	



Thank You

